Elite WINE CHILLER



DUAL ZONE

Model WCDE46R3S

Proudly show off your wine collection with the 24" Elite Series 46 Bottle Dual Zone Wine Chiller from Avanti.

Set storage and service temperatures for both red and white wine in the separate zones. This unit also features 100% Pull Out Wooden Shelves on a Roller Assembly and has a built-in fan with active charcoal filter to maintain an ideal wine environment and features a seamless door with stainless steel handle.







Perimeter Lighting Perimeter lighting is progressive with color choices of blue, amber or white



100% Pull-Out Wooden Shelves on Roller Assembly

Stainless Steel Door Reversible Seamless stainless steel door frame with stainless steel handle and kick-plate

Door Ajar Alarm Door ajar alarm alerts you when the door is left open for too long.

Soft Touch Control Soft touch control and blue LED electronic display (C°/F°)

LED Light Interior Door activated and push button interior LED light control



Specifications may change without notice due to continuous product development.

Avanti Products • 3265 Meridian Pkwy., Suite 114 • Weston, FL 33331 • 800-323-5029 www.avantiproducts.com

Elite WINE CHILLER



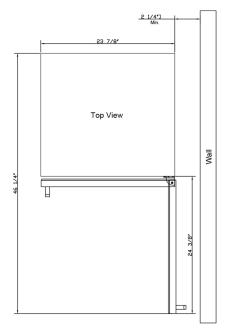
DUAL ZONE

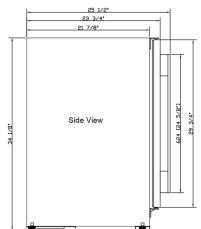
MODEL: WCDE46R3S

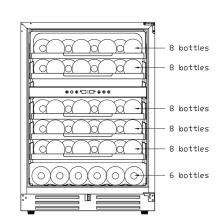
- Dual Zone Wine Chiller
- Up to 46 Wine Bottles
 - * Upper Zone: Up to 16 Bottles
 - * Lower Zone: Up to 30 Bottles
- Designed for Built-In or Freestanding Use
- Seamless Stainless Steel Reversible Door Frame with Stainless Steel Handle and Kick-plate
- Tempered Double-Pane Glass Door
- Soft Touch Control and Blue LED Electronic Display (C°/F°)
- Door Activated and Push Button Interior LED Light Control
- Perimeter Lighting is Progressive with Color Choices of Blue, Amber or White
- Built-In Fan with Active Charcoal Filter to Maintain Ideal Wine Environment
- 100% Pull-Out Wooden Shelves on Roller Assembly with Stainless Steel Front Accents
- Door Ajar Alarm and High Temperature Alarm
- ADA Compliant

Net Capacity:	Up to 46 Wine Bottles
Color:	Black with Seamless Stainless Steel Door
	Frame with Stainless Steel Handle
Unit Dimensions:	34" H x 24" W x 25.5" D
Carton Dimensions:	37" H X 26.5" W X 27.5" D
Unit Weight:	128 Lbs.
Shipping Weight:	139 Lbs.
Defrost System:	Auto
Power:	110V / 60HZ
Reversible Door:	Yes

WARRANTY: 1 Year Parts and Labor Limited Second through Fifth Year on Compressor









Specifications may change without notice due to continuous product development.